# Please make sure that you print this resource at 100% so that all measurements are correct. To do this, follow the relevant steps below.

#### Adobe Reader or Adobe Acrobat

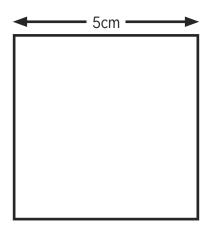
- Adobe Reader is a free PDF viewer, from Adobe. To install a copy of Adobe Reader, go to https://get.adobe.com/uk/reader/.
- Once Adobe Reader is installed, open your PDF.
- Go to File>Print.
- Under 'Page Sizing & Handling', select 'Size'.
- From here, make sure that 'Actual Size' is selected.
- Print this page as a test, making sure that the shape below is the correct size once printed.
- If the test print is correct, print your PDF.

#### Foxit Reader

- Go to File>Print.
- Set the 'Scaling' to 'None'.
- Print this page as a test, making sure that the shape below is the correct size once printed.
- If the test print is correct, print your PDF.

#### **Web Browser**

- If printing from a web browser, such as Chrome, Firefox or Microsoft Edge make sure that your printer is set to print at 100%, either by unticking 'Fit to Page' or selecting 'Actual Size'.
- Print this page as a test, making sure that the shape below is the correct size once printed.
- If the test print is correct, print your PDF.




# Measure Perimeter of Simple 2D Shapes

Aim: I can measure the perimeter of simple 2D shapes.

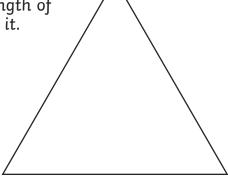
#### The Perimeter of Triangles

Measure the perimeter of these triangles. Round the length of each side to the nearest centimetre when you measure it.

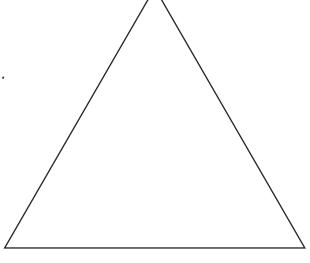
1.



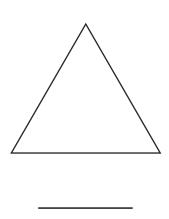
2.




3.

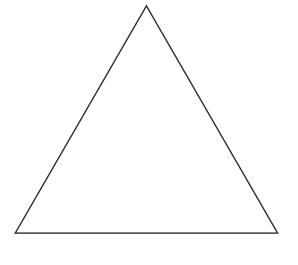


4.

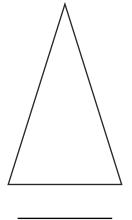


5.





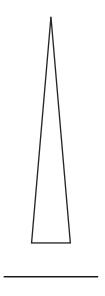
7.



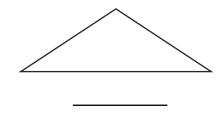
8.



9.



10.



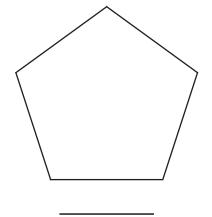
## The Perimeter of Rectangles

Measure the perimeter of these rectangles. Round the length of each side to the nearest centimetre when you measure it.

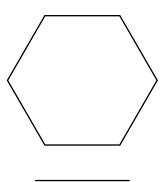
1.		2.	
3.		4.	
5.	6.		<del></del>
7.		8.	

Measure the perimeter of these polygons. Round the length of each side to the nearest centimetre when you measure it.

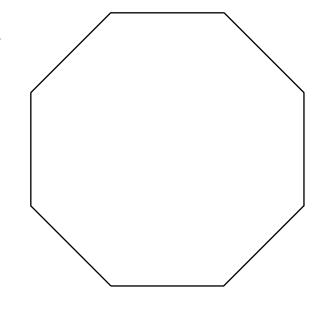
1.



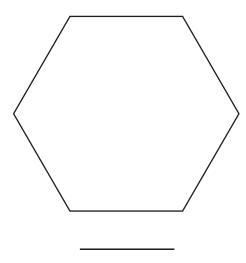
2.



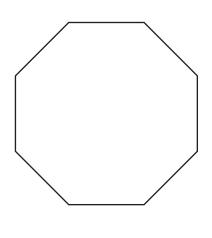
3.

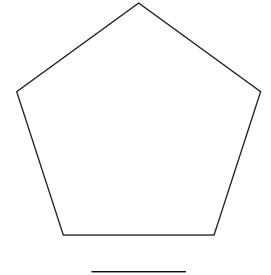


4.



5.





## Measure Perimeter of Simple 2D Shapes Answers

#### The Perimeter of Triangles

- 1.9cm
- 2. 18cm
- 3. 24cm
- 4. 12cm
- 5. 6cm
- 6. 21cm
- 7. 13cm
- 8. 10cm
- 9. 13cm
- 10.11cm

#### The Perimeter of Rectangles

- 1. 18cm
- 2. 24cm
- 3. 16cm
- 4. 24cm
- 5. 14cm
- 6. 22cm
- 7. 18cm
- 8. 26cm

#### The Perimeter of Polygons

- 1. 15cm
- 2. 12cm
- 3. 24cm
- 4. 18cm
- 5. 16cm
- 6. 20cm


# Measure Perimeter of Simple 2D Shapes

Aim: I can measure the perimeter of simple 2D shapes.

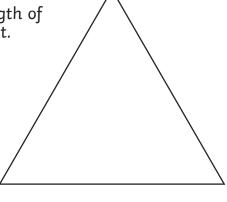
#### The Perimeter of Triangles

Measure the perimeter of these triangles. Round the length of each side to the nearest centimetre when you measure it.

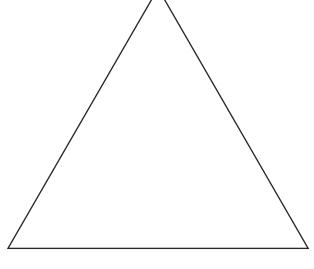
1.




2.




3.

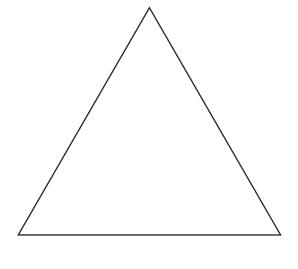


4.

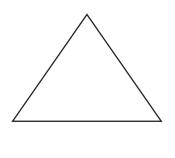


5.





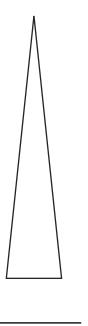
7.



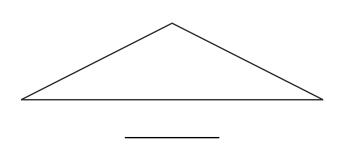
8.



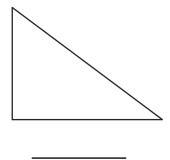
9.

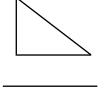


10.




11.





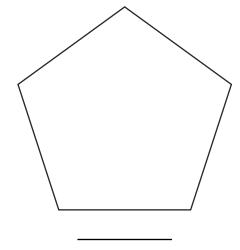
### The Perimeter of Quadrilaterals

Measure the perimeter of these quadrilaterals. Round the length of each side to the nearest centimetre when you measure it.

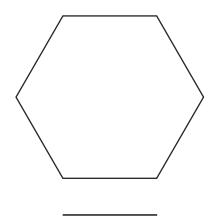


Measure the perimeter of these polygons. Round the length of each side to the nearest centimetre when you measure it.

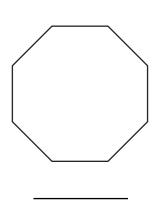
1.

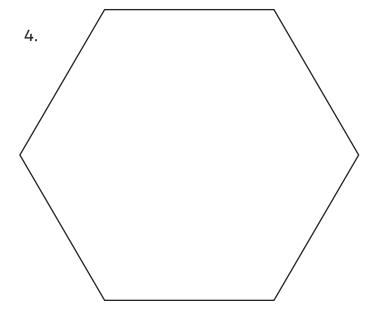


2.

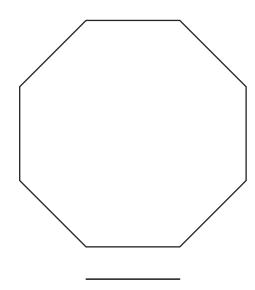


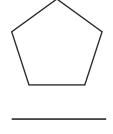
3.





5.





## Measure Perimeter of Simple 2D Shapes Answers

#### The Perimeter of Triangles

- 1. 7.5cm
- 2. 18cm
- 3. 24cm
- 4. 10.5cm
- 5. 6cm
- 6. 21cm
- 7.11cm
- 8. 11.5cm
- 9. 15.5cm
- 10.17cm
- 11. 12cm
- 12.6cm

#### The Perimeter of Quadrilaterals

- 1.21cm
- 2. 14cm
- 3. 17cm
- 4. 27cm
- 5. 22cm
- 6. 25cm
- 7. 20cm
- 8. 23cm

#### The Perimeter of Polygons

- 1. 17.5cm
- 2. 15cm
- 3. 12cm
- 4. 27cm
- 5. 20cm
- 6. 7.5cm


# Measure Perimeter of Simple 2D Shapes

Aim: I can measure the perimeter of simple 2D shapes.

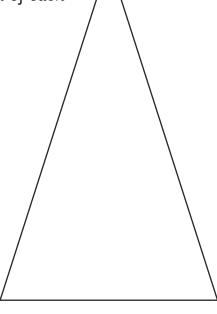
#### The Perimeter of Triangles

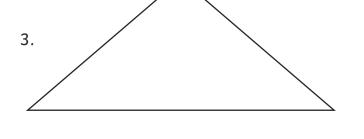
Measure the perimeter of these triangles. Round the length of each side to the nearest centimetre when you measure it.

1.



2.

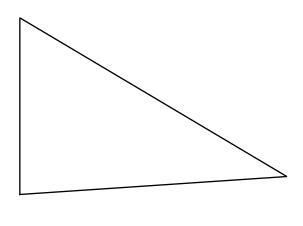


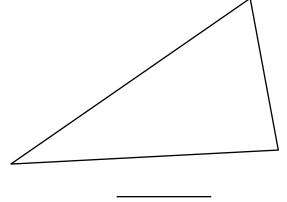


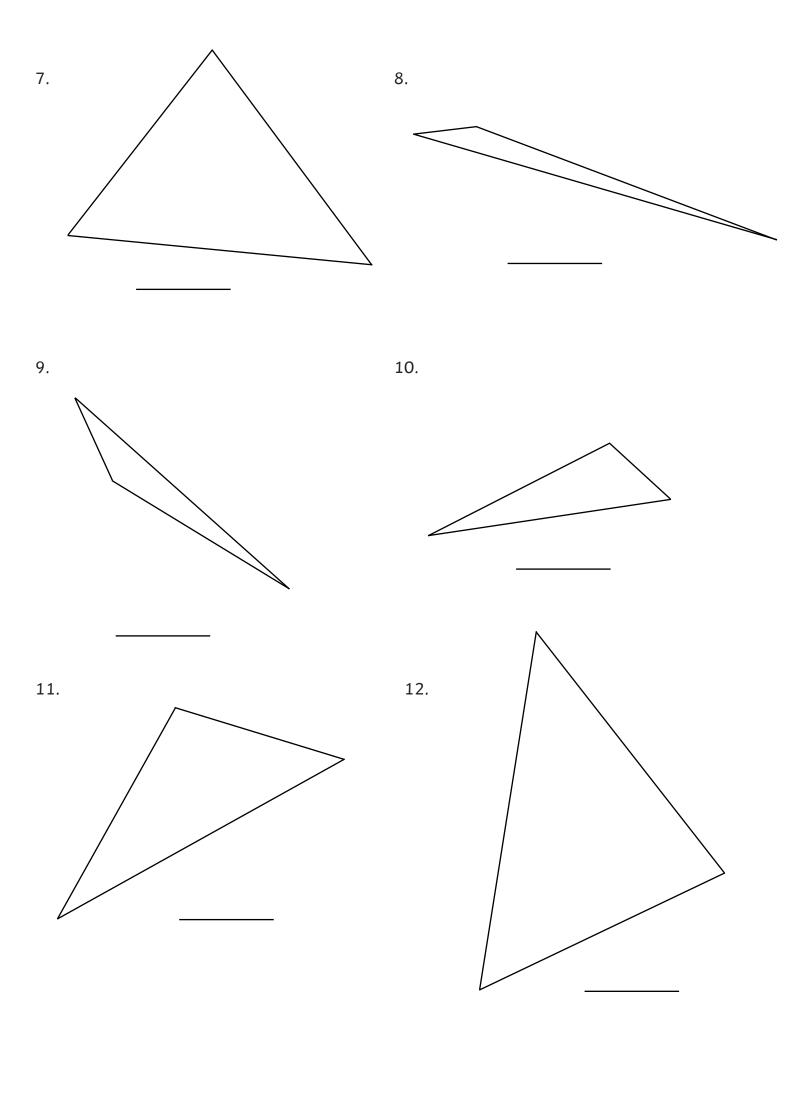
4.



5.

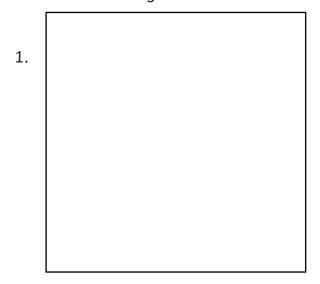


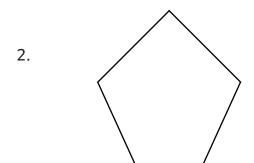


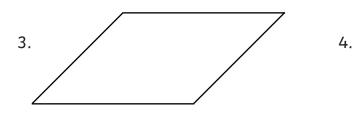


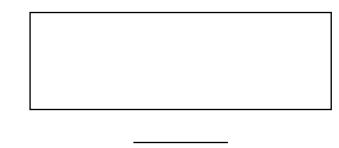
## The Perimeter of Quadrilaterals

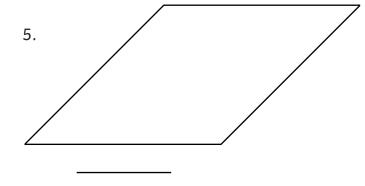
Measure the perimeter of these quadrilaterals. Round the length of each side to the nearest centimetre when you measure it.

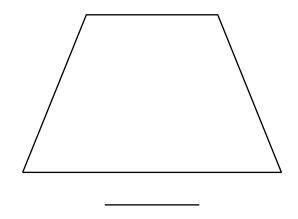


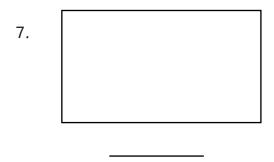


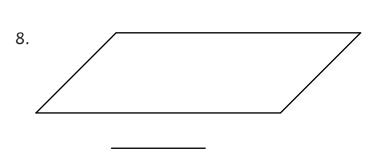






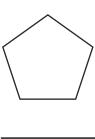




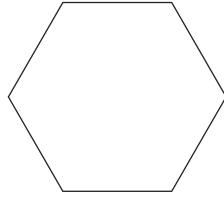


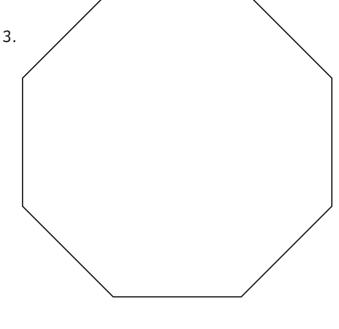
Measure the perimeter of these polygons. Round the length of each side to the nearest centimetre when you measure it.

1.

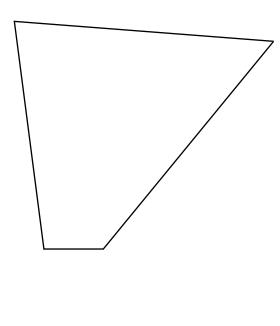


2.

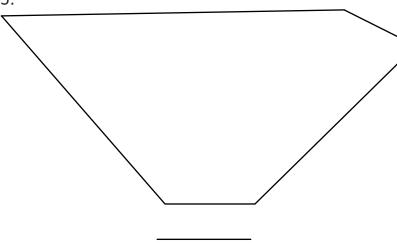


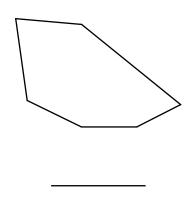


4.

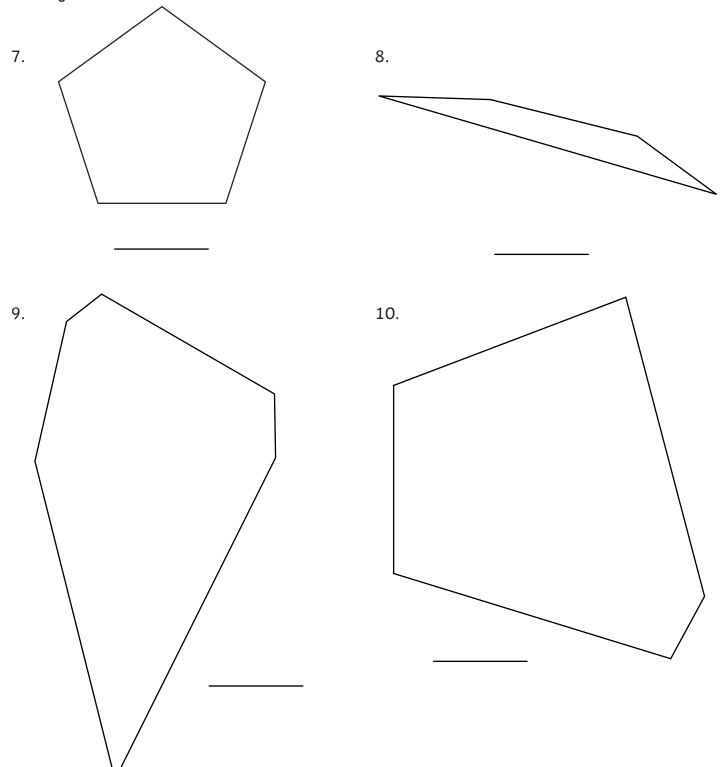


5.





Measure the perimeter of these polygons. Round the length of each side to the nearest centimetre when you measure it.



## Measure Perimeter of Simple 2D Shapes **Answers**

#### The Perimeter of Triangles

- 1. 7.2cm
- 2. 24.8cm
- 3. 20.3cm
- 4. 6cm
- 5. 20cm
- 6. 18.9cm
- 7. 21.4cm
- 8. 20.2cm
- 9. 15.5cm
- 10.14.1cm
- 11. 19.8cm
- 12. 24.9cm

#### The Perimeter of Quadrilaterals

- 1. 27.6cm
- 2. 14.6cm
- 3. 15.4cm
- 4. 21.2cm
- 5. 20.8cm
- 6. 19.3cm
- 7. 16.6cm
- 8. 19cm

#### The Perimeter of Polygons

- 1. 7.5cm
- 2. 17.4cm
- 3. 27.1cm
- 4.21.7cm
- 5. 26.1cm
- 6. 11.8cm
- 7. 17cm
- 8. 18.9cm
- 9. 30.2cm
- 10. 29.4cm